ELPARTS TOOLS Release tools | Pliers | Service+Diagnostics | Measuring technology | Battery management | Processing+Installation | Workshop lamps



Practical workshop tools Processing+Installation | Workshop lamps



VI HERTH BUSS

"Real-life" implemented improvement process

We, the management are committed to the TQM concept, because we value the trust our customers place in us and want to maintain it in the long term.

We see our relationship with our customers as a partnership which must be constantly improved. As a result, we continuously check even established processes for opportunities for improvement. And not because anyone is forcing us to do so, because we have met the criteria for the ISO certification for a long time.

Instead, we are motivated by the chance to achieve even better results in our work together and to help our customers to increase their competitiveness and hence secure their long-term success.

That is what we call a "real-life implemented improvement process", and it is also what our many long-term customers especially appreciate about their cooperation with Herth+Buss.




We are certified according to:

- ISO 9001:2015 Quality management
- VDA 6.2 Quality management
- StVZO Verification



Content



The specialist in vehicle electrics!

With our Elparts range we offer a comprehensive product spectrum that meets any requirement, from automobiles to commercial vehicles. This is our professional workshop solution and that's why we're always first choice.

Our services for you:

- over 6,200 universal parts
- over 3,000 vehicle-specific parts with 666,000 vehicle links
- comprehensive range for all vehicle types
- exactly fitting parts allocation
- professional-quality solutions from Herth+Buss

Passt immer!





VI HERTH BUSS



» IP CODE

Overview of IP-Code components (extract)

The protection categories are indicated by an abbreviation which is comprised of the letters IP (International Protection) which always remain the same, followed by two code numbers which represent the degree of protection. The first code number represents the degree of protection against contact and foreign bodies, and the second represents the degree of protection against damage caused by water penetration.

First no.	Level of protection against touch	Level of protection against intrusion of foreign bodies	Second no.	Level of protection against water penetration
0	not protected	not protected	0	not protected
1	back of hand	object with Ø over 50 mm	1	vertical droplets
2	finger	object with Ø over 12,5 mm	2	droplets at 15° tilt
3	tools	object with Ø over 2,5 mm	3	spraying water
4	thin wire	object with Ø over 1 mm	4	splashing water
5	thin wire	dust-protected	4K	splashing water, at high pressure, only for road vehicles
6	complete	dust-tight	5	water jets
х	not checked	not checked	6	powerful water jets
			6K	powerful water jets, at high pressure (flooding), only for road vehicles
			7	temporary submersion
Example: IP-Code 65			8	continuous submersion
	de number 6 = code number 5 =	complete touch protection and dust-protected protected against water jets	9K	for pressure/steam jet cleaning, only for road vehicles, for use with end cap

» PRACTICAL EXAMPLE

You have found a crimp connector in the Installation Catalogue (Katalog04EN), for example, then you see the corresponding pliers or release tool listed as accessories. Comprehensive information on these tools is then provided in the Tools Catalogue (Katalog08EN).



Installation by specialist only

The VDA working group for suppliers' aftermarket business is the representative of parts manufacturers in the German automotive industry, with their global heads in the aftermarket area. One of the main issues addressed by the group is the use of parts safety to constantly guarantee or increase road safety for drivers.

It has been noted that driver safety can be especially put at risk by improper installation of parts that are intended for installation by a workshop, not unqualified persons. The aftermarket working group has therefore commissioned a pictogram for "Installation by specialist only". This pictogram for international use can be attached to the packaging of workshop parts for information purposes and indicates to the consumer that installation by a specialist workshop is recommended. The pictogram symbol has been developed as part of a market research study and successfully tested for clear understanding in a range of countries.

VDA Verband der Automobilindustrie



» LEGAL INFORMATION

With the publication of this catalogue, all previous offers lose their validity. Only our order confirmation shall be relevant for the subject matter of the contract. We shall supply exclusively on the basis of the latest version of our general conditions of sale and delivery.

The catalogue is intended for the commercial sector only. All information in this catalogue has been carefully researched and reproduced. Technical modifications in the course of further development and variations in the shape, colour and the allocation of article numbers for each product described are reserved. In particular, we do not guarantee the complete consistency of the illustrations with the product. Claims for compensation due to printing errors or other incorrect and/or incomplete information are excluded, unless we are liable for intent or gross negligence or damages are due for bodily injury, loss of life or damage to the health of a person.

The reproduction of genuine part numbers or competitor article numbers is for the purposes of comparison only. The article numbers listed in this catalogue are the intellectual property of Herth+Buss Fahrzeugteile GmbH & Co. KG. Furthermore, we retain all rights for the documents. Reproduction, even in part, is only permitted with our prior written permission.

The products supplied by us may only be used for their intended purpose. Fitting must only be performed by trained specialists.



Processing+Installation

Adapter, container (brake fluid filling)	29 - 30
Circlip Tool	34
Disassembly Tool, body holding clip	15
Fill-/Extraction Pump, universal	18 - 19
Filler/Bleeder Unit, brake fluid	29 - 32
Filling Adapter Set, transmission	19
Filling Device, transmission oil	25
Funnel	21
Gas Soldering Torch	12
Hose	18
Hose Clamp Pliers Set	16
Hot Air Dryer	11
Insert Guide, plug	35
Installation Tool, charge-air hose retaining clip	36
Installation Tools, brake spring	15
Knife-edged Ruler, surface level test	28
Magnetic Lift	17
Mounting Tools, V-ribbed belt	25
Mounting Wedge	36
Mounting/Dismantling Tool, plastic socket bulb	35
Oilfilter Spanner	20
Pliers, hose clamp	13
Pliers, spacer	14
Press-fit/Extraction Tools	34
Release Pliers, hose line	14
Repair Kit, oil drain plug thread	23 - 24
Retaining Tool Set, camshaft sprocket	26
Reversible Ratchet Set	33
Sealing Plug, oil sump	22 - 23
Socket Set, oil drain plug	22
Socket, exhaust gas temperature sensor	24
Stopper Set, hose/pipeline	17
Test Set, cooling system pressure	27
Turn / Reset Tool, brake caliper piston	32
Vernier Calliper, brake disc thickness	33


Q



More information at: herthundbuss.com/onlinekatalog or download our app: Herth+Buss EPC

Proces 1

Processing+Installation







HeatGun

Hot Air Dryer





The HeatGun is an indispensable aid for many applications and is suitable for professionally working with shrink tubing and shrink connectors for example. The various attachments ensure greater precision and accurate control of the hot air to suit the application concerned. Further features include:

infinitely variable temperature regulation

1,8 m

display

- six blower speed settings
- LCD temperature display
- stand for stationary working supplied complete with four different attachments

Input Voltage:	230 V	Mains Cable Length:	
Rated Power: Plug Type:	2000 W Protected contact plug	Gauge:	with LCD

Temperature range ℃	Connector	DU	Article no.
+50 to +600	-87	1	95920000
Content		QU	
Attachment Set, hot air dryer HeatGun		1	9592000001





Operating time to:

60 min. Fuel Tank Volume: 12 ml

Solder Temperature ℃	Flame temperature °C	Hot Air Tem °C	perature	DU	Article no.
350	1300	550		1	95921000
Accessories			see	DU	
Attachment Set, gas soldering torch		Katalog04	1	95921001001	



Burner

Gas Soldering Torch





1



Thanks to the adjustable gas supply and the attachments included in the scope of delivery, the burner is suitable for a wide variety of operations, such as for professional heating of shrink tubing or soldering in cable lugs. with piezo ignition

- refilling with commercially available bu-

tane gas cartridges for cigarette lighters with stand inspection port for checking gas level

including solder wire coil (lead-free), sponge, various attachments and a handy plastic box

Operating time to:	75 min.	Fuel Tank Volume:		30 ml
Solder Temperature °C	Flame temperature °C	Hot Air Temperature °C	DU	Article no.
450	1300	600	1	95921001
Content			QU	
Attachment Set, gas sold	ering torch		1	95921001001



www.herthundbuss.com/channel

DU

1

Article no.

95922000



Pliers, hose clamp



Blade width:

Info:

Length mm

205

www.herthundbuss.com/channel

16 mm

Recoil Ribbed

Clamping range mm

to 55





Pliers, hose clamp



A pair of hose clamp pliers with a flexible bowden cable for releasing self-tightening spring band clamps in tight spaces and hardto-reach areas in the engine bay.

Stable bowden cable and clamping slide

mechanism for greater clamping forcesVariable scope

 The range can be secured in any position via the locking device and held without applying force.

Jaw Width:	18 mm	Cable length:		0,7 m
Clamping range mm			DU	Article no.
to 53			1	95922002





Pliers, spacer

1









Material:

Release Pliers, hose line





Hardness:

CrMo 4130 (chrome-molyb-



Mounting of our Herth+Buss ClipFix® spacers is sometimes difficult, depending on they ensure wide usage with the different vathe application. These pliers are designed for riants and sizes. easy mounting of Herth+Buss ClipFix®

spacers. Thanks to their large opening width

43 to 47 HRC

I	Info:	Self-opening	Mounting/	'Removal:		for mounting
	Length mm	Opening width up to mm		Tool Handle	DU	Article no.
	210	40			1	95922004

WI HERTH BUSS 14

Disassembly Tool, body holding clip



These specially shaped pliers are ideally suited for gripping, pulling and levering on nearly all plastic clip designs. A round cutout in the front area of the blades provides additional hold.

DU	Article no.
1	95926267



Installation Tools, brake spring



180.5 50 1	Length mm	Jaw opening angle measurement	DU	Article no.
	180,5	50	1	J9350000



Hose Clamp Pliers Set









The universal locking pliers are used to disconnect various cooling water and vacuum hoses. They prevent for example cooling water from escaping or the cooling system from running empty, e.g. when water pumps, thermostats, fittings etc. are replaced. There is no longer any need for laborious ventilation of the cooling system.

- Ergonomic handles for maximum comfort and lever action
- Material: GRP (Glass fibre Reinforced Plastic)

 Spring-loaded handles make applying the pliers easier

- Swivelling jaws compensate for the scissor action and enable parallel contact for optimum sealing
- Rounded edges prevent damage to hoses
 Automatic locking and unlocking of the pliers

Clamping range mm	DU	Article no.
3 19 to 19 57	1	95923012

1

Stopper Set, hose/pipeline



A ten-piece hose/pipeline stopper set for temporarily plugging hydraulic lines in brake systems, lubrication systems or other hy-

Info: For Brake Lines for lines with banjo connections

draulic systems. This prevents hydraulic circuits from running dry unnecessarily during repairs.

	Quantity	DU	Article no.
	10	1	J9300000
Content		QU	
Stopper, hose-/pipeline		1	J930000001
		1	J930000002





Magnetic Lift



The magnetic lifter is ideally suited for safely removing oil drain screws. After the hot oil drain screw has been loosened slightly, it can be removed effortlessly using the

 Magnetic lift type:
 Flexible

 Info:
 for oil drain plug

 Magnetic
 Magnetic

magnetic attraction of the tool. This makes burning and contamination a thing of the past.

Length mm	Diameter mm	DU	Article no.
285	17,9	1	95922001



Fill-/Extraction Pump, universal



Small self-priming, electric pump with bronze gears, particularly suitable for filling with oil or viscous fluids. Nickel-coated brass hou-

suitable for:

Length 1/2/3 mm

200 / 300 / 500

Voltage:

26

Rated Power:

Operating Mode:

Volumetric flow rate I/min

sing, stainless steel spindle. Particularly suitable for drawing the lubricating oil from the oil pan of the engines.

DU

1

cularly suitable for filling with diesel and an-

DU

1

Article no.

95920003001

2 bar

15 A

3200 g

Article no.

95920001

Volumetric flow rate I/min	Suction hose length mm		DU	Article no.
8	13		1	95920003
Accessories		see	DU	
Hose		Page 18	1	95920003001

Oil

Diameter 1/2/3 mm

tifreeze

Pressure:

Protection:

Weight:

Suction hose length

8/6/8

12 V

mm

16

180 W

Electric

Water Diesel

Hose



Fill-/Extraction Pump, universal



Small self-priming, electric pump with bron-

ze gears, housing made of nickel-coated

brass, spindle made of stainless steel. Parti-

Small self-priming, electric pump with bronze gears, housing made of nickel-coated

brass, spindle made of stainless steel. Parti-

cularly suitable for filling with diesel and antifreeze

Volumetric flow rate I/min	Suction hose length mm	DU	Article no.
26	16	1	95920002

Fill-/Extraction Pump, universal



QuickFlow

Fill-/Extraction Pump, universal



This practical hydraulic pump in a design suitable for use in workshops is used for pumping off or refilling and filling all non-easily flammable fluids, such as engine and transmission oil, radiator antifreeze, brake fluid, etc. The pump is either powered electrically, using a cordless screwdriver or alternatively also pneumatically using an air ratchet or impact wrench.

- suitable for all non-easily flammable
- fluidsone-handed operation, second hand remains free for guiding the hose

plastic guide and rubber band enable
stable holding of different cordless screw-
driver sizes

- lightweight, glass-fibre reinforced plastic casing on the outside and durable, wearresistant pump mechanics made from metal on the inside
- quick couplings enable fast hose changepositive self-priming behaviour
- delivered complete with ¼" hex on 3/8" drive adapter and storage case

Operating Mode: For Electrical Tools For Compressed Air Tools Flow Rate: 3 I/min		RPM to: Info:	1500 r/min with quick couplers		
Filler hose length mm	Suction hose length mm	Drain hose length mm	DU	Article no.	





www.herthundbuss.com/channel

Info:

with quick couplers

Filling hose length m	Number of adapters	DU	Article no.
1,0	10	1	95923010001



Filling Adapter Set, transmission



Oilfilter Spanner



The oil filter wrenches can be used universally thanks to their self-tightening adjustment mechanism, thereby guaranteeing a wide spectrum of use. Here, the respective tightening range of the tool must be observed. The following additional features make the oil filter wrenches an indispensable aid in everyday workshop tasks:

- Universal use thanks to self-tightening adjustment mechanism
- Toothed jaws ensure a firm grip, even dis-

Socket Driver:

Manufacturer Restriction:

Socket Driver:

tribution of pressure on the oil filter and ideal force transmission

- The compact design even allows you to work in cramped areas and with oil filters that are difficult to access
- The clockwise and anticlockwise action allows you to perform installation and removal tasks
- Can be operated with a commercially available tool

Spanner Size	Clamping range mm	DU	Article no.
21	60 to 80	1	J9131002
22	80 to 110	1	J9131000
24	104 to 150	1	J9131001

1/2 Zoll





Oilfilter Spanner



Oilfilter Spanner



Spanner Size	DU	Article no.
27	1	J9131200

Diameter 1/2:

Surface:

64,5 / 68 mm

Chromed

Toyota

3/8 Zoll

Manufacturer Restriction: Socket Driver:	Toyota Lexus 3/8 Zoll	Diameter 1/2: Surface:		64,5 / 90 mm Chromed
Spanner Size			DU	Article no.
27			1	J9131201



Tornado Flex

Funnel





The funnel is not only useful for filling it is also suitable for draining liquids such as oil, coolant or similar in a clean and con-trolled manner in order to prevent other components from becoming contaminated

while repair tasks are being carried out. Due to its aluminium core, it can be flexibly shaped and used universally in day-to-day workshop operations due to its resistance to various liquids.

DU

1

Article no.

95923006

Material:	NBR	LxW:	372 x 170 mm
	(nitrile butadiene rubber) Aluminium		

Temperature range ℃			DU	Article no.
-35 to +105			1	J9131003
Connector Length:	430 mm	Info:		with adapter

125 / 23 / 15 mm

Connector Length: Diameter 1/2/3:

Tornado

Funnel









Socket Set, oil drain plug

1





Sealing Plug, oil sump



Sealing Plug, oil sump



Sealing Plug, oil sump



Tool set with T-handle and interchangeable socket wrenches for the most common plastic oil drain screws.

Restriction:	(VAG BMW Ford PSA)	Info:	with mounting tools with bolts/screws
	134)		

	DU	Article no.
	1	95922006
Content	QU	
Sealing Plug, oil sump (BMW)	3	50240001
Sealing Plug, oil sump (Ford Citroen Peugeot)	3	50240002
Sealing Plug, oil sump (Ford)	3	50240003
Sealing Plug, oil sump (Audi Seat Skoda VW)	3	50240004



www.herthundbuss.com/channel

Plastic

with seal

11 13 7 605 018

Article no.

50240001

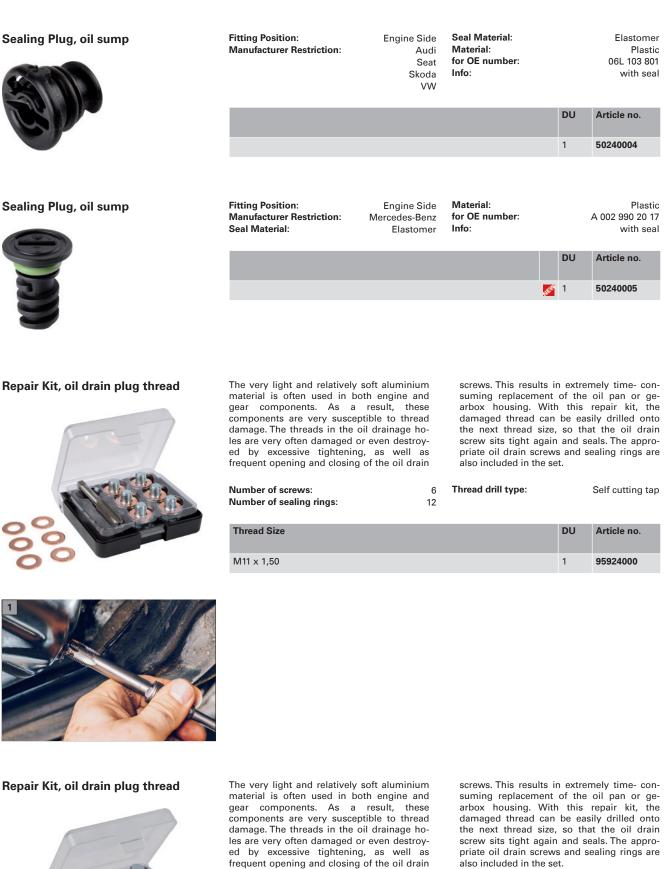
1


Fitting Position:	Engine Side	Material:	
Manufacturer Restriction:	BMW	for OE number:	
Seal Material:	Elastomer	Info:	
			DU

Fitting Position: Manufacturer Restriction: Seal Material:	Engine Side Ford Citroen Peugeot Elastomer	Material: for OE number: Info:		Plastic 1 871 598 98 014 447 80 with seal
			DU	Article no.
			1	50240002

Fitting Position: Manufacturer Restriction: Seal Material: Material:	Engine Side Ford Elastomer Plastic	for OE number: Info:		2 072 363 1 830 727 with seal
			DU	Article no.

DO	Article no.
1	50240003
1	50240003





VI HERTH BUSS

23

frequent opening and closing of the oil drain





Repair Kit, oil drain plug thread



Repair Kit, oil drain plug thread



Socket, exhaust gas temperature sensor



The very light and relatively soft aluminium material is often used in both engine and gear components. As a result, these components are very susceptible to thread damage. The threads in the oil drainage holes are very often damaged or even destroyed by excessive tightening, as well as frequent opening and closing of the oil drain screws. This results in extremely time- consuming replacement of the oil pan or gearbox housing. With this repair kit, the damaged thread can be easily drilled onto the next thread size, so that the oil drain screw sits tight again and seals. The appropriate oil drain screws and sealing rings are also included in the set.

Number of screws: Number of sealing rings:	6 12	Thread drill type:		Self cutting tap
Thread Size			DU	Article no.
M18 x 1,50			1	95924002

The very light and relatively soft aluminium material is often used in both engine and gear components. As a result, these components are very susceptible to thread damage. The threads in the oil drainage holes are very often damaged or even destroyed by excessive tightening, as well as frequent opening and closing of the oil drain screws. This results in extremely time- consuming replacement of the oil pan or gearbox housing. With this repair kit, the damaged thread can be easily drilled onto the next thread size, so that the oil drain screw sits tight again and seals. The appropriate oil drain screws and sealing rings are also included in the set.

Number of screws:	36	Thread drill type:	Self cutting tap
Number of sealing rings:	72		

Thread Size	DU	Article no.
M13 x 1,25 M13 x 1,50 M15 x 1,50 M17 x 1,50 M20 x 1,50 M22 x 1,50	1	95924003

The socket inserts are designed in such a way that they fit almost all exhaust gas temperature sensors and lambda sensors. The reinforced design also ensures a secure hold even under high forces.

Spanner Size:	13	Spanner:	Reinforced Version
	14		Open
	17		Single
Socket Driver:	3/8 Zoll		Off-set

DU	Article no.
1	95924682

1

10

with adapter

Filling Device, transmission oil



WxHxD:		242 x 610	42 x 610 x 285 mm				
	Operating pressure to bar		Capacity I	Filling hose length m	DU	Article no.	
	1,5		12,5	1,5	1	95923007	

Info:

Manual (hand operated)

Pneumatic

contained variants:

Mounting Tools, V-ribbed belt



This simple tool is used to fit and remove stretch V- ribbed belts, similar to a bicycle chain. The tool can be used universally and does away with the need for a variety of special manufacturer/model-specific tools.

Material:

Operating Mode:

Metal

DU	Article no.
1	J9103000







CamLock

Retaining Tool Set, camshaft sprocket

This tool set is used to lock cam gears, injection/HP pump gears and balancer shaft gears when replacing a timing belt and also prevents shafts from twisting inadvertently. The locking arms, which can be adjusted both horizontally and vertically, make the tool suitable for all petrol and diesel engines with

GRP (Glass fibre Reinforced

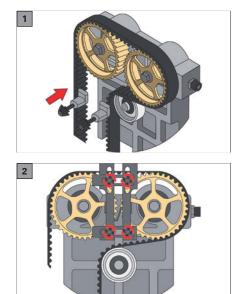
Number of Parts: Material:

timing belts. This does away with the need for a variety of special tools specific to different manufacturers and models. Even hardto-reach gears in tight spaces can be individually secured, safely and easily with the help of the single locks.

DU	Article no.
1	J9112000

5

Plastic) Metal



1

Test Set, cooling system pressure



This universal tester is used to check the cooling system for leaks. It is also suitable for locating leaks on components such as cylinder head gaskets, radiators, water pumps, heater hoses and flanged connections. The special feature here is that the inflatable rubber gaiter adapts to almost every expansion tank or radiator opening, sealing them securely for reliable testing.

- incl. inflatable gaiter
- incl. universal adapter for Asian and Eu-ropean vehicles

Number of Parts:

Working bar	ressure	DU	Article no.
2		1	J9122001

6

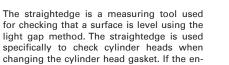






Knife-edged Ruler, surface level test






gine is overheated, the cylinder head may move. To exaggerate the issue slightly, the cylinder head is bent. The straightedge can be used to measure whether this bend is still within the permitted tolerance.

1

J9122004

1 - 1/1/-	
LAVV.	

600x36 mm	Thickness:		16 mm	
		DU	Article no.	







This tool is used to bleed brake or clutch hydraulics. For this purpose, the tool is connected to the hydraulic system via the compensating reservoir. The reservoir is pressurised by means of the integrated hand pump. On bleeding (on opening the bleeder nipple), the brake fluid is forced through the hydraulic pipes and replaced with an adequate amount of fresh fluid.

- suitable for mobile use as no power or compressed- air connection is required
 one-man operation
- standard compressed-air connection, thus permitting the use of existing adapters
- supplied together with collector

Hose length:	1 m	Valve type:	with Pressure Relief
Hose diameter: Material: Workshop Equipment:	7,5 mm Plastic with hand pump	Coupling type:	Valve Quick Coupling
workshop Equipment.	with hand pump		

Working pressure bar	Contents, storage container I		DU	Article no.
0 to 1,4	3	3		J9300001
Accessories		see	DU	
Adapter, container (brake fluid	illing)	Page 29	1	J9300002
		Page 30	1	J9300002001
		Page 30	1	J9300002002
		Page 30	1	J9300002003
		Page 30	1	J9300002004
		Page 31	1	J9300005
		Page 31	1	J9300006





Adapter, container (brake fluid filling)

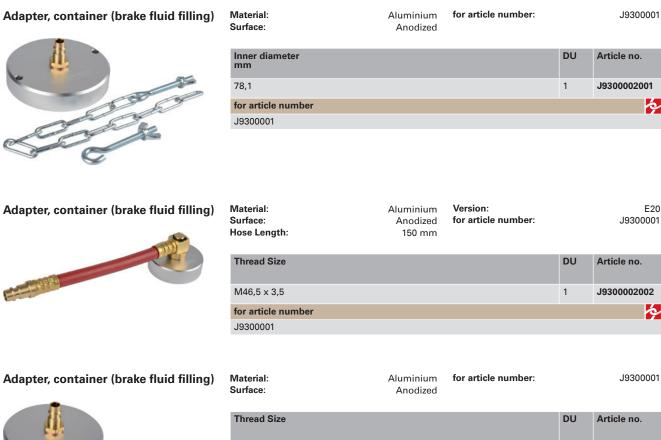


Material:	Aluminium	Surface:			Anodized
Thread Size			QU	DU	Article no.
M79x3 M46,5x3			Kit	1	J9300002
Content				QU	
Adapter, container (brake fluid fi	lling)			1	J9300002001
Adapter, container (brake fluid fi	lling)			1	J9300002002
Adapter, container (brake fluid fi	lling)			1	J9300002003
Adapter, container (brake fluid fi	lling)			1	J9300002004
for article number					Ś.
J9300001					



Ŕ

Ś





Article no. M79,5 x 3,5 1 J9300002003 for article number Ŷ J9300001

Adapter, container (brake fluid filling)



Material: Surface:	Aluminium Anodized	Version: for article number:		M33 J9300001
			DU	Article no.
			1	J9300002004
for article number				~
J9300001				

with compressed air

Adapter, container (brake fluid filling)



Material: Spanner Size:	Chrome steel 8mm			plug nipple
Diameter mm	210 2025 Hoehenverstellung bis mm mm		DU	Article no.
28 to 70	70 18		1	J9300005
Accessories		see	DU	
Filler/Bleeder Unit, brake fluid Page 29			1	J9300001

Info:

3,5 bar



Adapter, container (brake fluid filling)



Material: Manufacturer Restriction:	Aluminium Toyota
	Hyundai
	Kia
	Lexus
	Mazda
	Mintsubishi
	Honda
	Acura
	Suzuki
	Nissan
	Ford
	Chevrolet
	GMC
	Chrysler
	Dodge
	Jeep
	RAM
	European Standard

Operating pressure to:

DU	Article no.
1	J9300006



Filler/Bleeder Unit, brake fluid



This pneumatic device is used to bleed hydraulic circuits in brake and clutch systems. The device operates according to the Venturi principle. The brake fluid is drawn off via the bleed nipple. A refiller is positioned on the expansion tank side and automatically regulates the fill level of the expansion tank.

 The refiller fits on almost every expansion tank and replaces many special manufacturer-specific adapters

Info:

with compressed air plug nipple with quick couplers The rubber fitting fits on every bleed nipple and ensures a secure grip

- Integrated valves prevent the brake fluid from overflowing and spraying out if the collecting vessel is accidentally overfilled
- The suspension hook and trigger lock mean users then have both hands free when working
- Extremely compact, lightweight design

Working pressure bar	DU	Article no.
5,5 to 9	1	J9300004



Turn / Reset Tool, brake caliper piston



Universal brake piston resetter for resetting brake pistons to enable the installation of new brake pads. This tool has been specially developed for brake callipers with an integrated park brake. With only two adjustable adapter plates, this tool fits almost all brake callipers and makes a variety of other adapters superfluous.

Number of adapters	DU	Article no.
3	1	J9321000

1

Reversible Ratchet Set



A ratchet with a central opening that has been especially designed for bleeding brakes enables the bleeding procedure to be performed without disassembling the wheel in advance.

through the ratchet and sockets

- Finely toothed special ratchet
- Includes a silicone hose
- Design with a central opening ensures a secure and tight fit on the bleed nipple

 With opening for guiding the hose Shape: Short

	Long		
Spanner Size		DU	Article no.
10mm 11mm		1	J9300003



Vernier Calliper, brake disc thickness

Material:

Aluminium

5	01	

Measuring range mm	Measurement Accuracy +/- mm	Length mm	DU	Article no.
0 to 45	0,25	395	1	J9330000





Press-fit/Extraction Tools

1



А	26-piece	tool	set	with	various	pressure
fitt	tings for	press	-fittir	ng an	d extract	ing silent
be	aring bus	shes,	fluid	beari	ings, oil	seals etc.


without needing to uninstall entire components such as control arms.

Spindle Operating Mode:		le: (hand o	Manual perated)	· · ·		20 vith thrust piece	
	Working torque Nm	Thread Size	Thread Le mm	ength	Thread Pitch mm	DU	Article no.
	60	10	450		1,5	1	J9420000





Circlip Tool





This tool is used to fit and remove circlips. Compared to conventional circlip pliers, the circlip does not need to be held under tension with physical effort. This makes installation significantly easier, even with large, heavy-duty circlips.

- Mechanical tensioning without physical effort
- With 3/8" ratchet fitting
- Also suitable for large, heavy-duty circlips

Socket Driver: Number of Parts:	3/8 Zoll 26	contained variants:	12

Pin Diameter mm	Angle	DU	Article no.
2,5 3,0 3,5 3,8	0 45	1	J9470000
3,5 3,8	90		

1

Insert Guide, plug

Example:



The universal insertion aid for easier insertion of contacts with individually sealed conductors into the housing.

Socket Type:

for cable diameter: Cable diameter to:	2 mm 0,75 mm	only in connection with	ELA	
		Connector	DU	Article no.
			1	95945401



Mounting/Dismantling Tool, plastic socket bulb





B8,3d BAX10s B8,5d BAX10d BG8,5-5,5d MFJF BX4,4d BX8,5d EBSN1 EBSP13 EBSP13 EBSP19 EBSP25 EBSP28 EBSP28 EBSP29 BAX8,4d EBSR4	Connector Length: Material:		40 mm Plastic	
	Connector	DU	Article no.	
		1	95945430	



More information at: herthundbuss.com/onlinekatalog or download our app: Herth+Buss EPC

DU

1

Mounting Wedge



210x27 mm Material:

Plastic

Article no.

95926000







Installation Tool, charge-air hose retaining clip



This practical tool enables the HENN clamps to be properly released on many charge air and coolant water hoses without bending or damaging the clamp.

Info:

T-Handle straight version angled version T-handle can be moved by 90°. This makes it suitable for use in areas that are difficult to access.

	DU	Article no.	
SER	1	95924004	





Concentrated technical know-how from parts specialists Herth+Buss

Even the best experts in the workshop sometimes reach their limits. With our tutorials, our Workshop-Buddies share their expertise with you and help to make your daily work as easy and efficient as possible. Of course, practical tips and tricks are also included. Subscribe our channel and never miss another tutorial from us!

Your Workshop-Buddies https://www.youtube.com/user/Fahrzeugteile

<complex-block>

TUTORIA

VI HERTH BUSS



Workshop Lamps

Charger, hand lamp	43
Hand lamp	40 - 44
Holder, hand lamp	43 - 44

Ì

2

LED

LED Shine Spot

Page 42

LED Shine Spot

Page 43

LED Shine Spot

Page 43

Hand lamp





LED Shine Exchange

Hand lamp









LED Shine Exchange - the multifunctional hand lamp for professionals. The interchangeable light attachments (tool-free click in system) enable flexibility and provide the right lighting conditions for every situation. This makes it easy to illuminate larger surfaces, difficult-to-access areas in the engine bay, spot illumination or use in confined spaces. Other features include a fold-out hook, a charge/battery status display and a magnet. The set consists of a handle with an integrated battery and three lamp attachments: Torch (5 W LED / 300 LM, focusable, 180° kink- and 360° rotating)

LED Shine Spot

Page 44

- Inspection lamp (1 W LED / 80 LM, flexible swan neck, magnetic illuminated head)
- Workshop light (6 W LED / 600 LM, with TOP LED (1 W / 100 LM), 180° bendable and 360° rotating)

IP-Code: Gauge: Battery: Battery capacity: Mounting Type:	IP 44 with battery status indi- cator with load status display Li-lon Rechargeable Battery 2600 mAh Magnet Mount	Connection type inlet: Info:	Micro-USB without charger with micro USB connector with USB cable with hook
Lumon	BurnTimo	Charging time	Articlano

Lumen Im	Burn Time h	Charging time h	DU	Article no.
80 to 600	3,5 to 11	4	1	99910164
Content			QU	
rechargeable Battery, hand lamp LED Shine Exchange			1	99910164001

4000 mAh

Micro-USB

with hook

with charger

with USB cable

Magnet Mount

LED Shine 360

Hand lamp





The LED Shine 360 hand lamp impresses with its robust design and strong luminance with a beam angle of 120°. To ensure flexible usage of the hand lamp and the lighting levels you need, it is equipped with two foldout hooks and extra magnets on the bottom of the housing and the rear. If necessary, the luminance of the main lamp can also be reduced by 50% to make the rechargeable

 Rated Power 1:
 10 W

 Rated Power 2:
 3 W

 Light Design:
 LED

 IP-Code:
 IP65

 Gauge:
 with battery status indicator

 Battery:
 with load status display

 Li-Ion Rechargeable
 Battery

Lumen
ImBurn Time
hCharging time
hDUArticle no.150 to 9002 to 62299910161



LED Shine Flex Pro

Hand lamp



Rated Voltage:	12 V	Battery capacity:	2200 mAh
IP-Code:	IP 24	Mounting Type:	Magnet Mount
Plug Type:	Euro flat plug	Info:	with charger
Material:	Plastic		with hook
Battery:	Li-Ion Battery		with cigarette lighter plug
	with load status display		

Length mm	LEDs	Lumen Im	Burn Time h	Charging time h	DU	Article no.
230	5 21	50 150	4,5 to 12	3,5	1	99910212

- High luminance up to 900 lumens
- Turning through 90° and rotating 360° around its own axis.
- Built-in battery and charging level indicator
- Charger included in scope of supply

Battery capacity:

Connection type inlet:

Mounting Type:

Info:

LED Shine Spot

Hand lamp





The LED Shine Spot hand lamp impresses with its compact design and strong luminance with a beam angle of 120°. The lamp is equipped with fold-out hooks and magnets on the bottom of the housing to ensure flexible usage and the lighting levels you need. The hand lamp can also be tilted through

Rated Power:	5 W
IP-Code:	IP 20
Reflection Angle:	120 °
Tilt angle:	180 °
Plug Type:	Euro flat plug
Battery:	with load status display
	Li-Ion Battery

180°. The built- in charging level indicator makes it easy to identify the charge level from a distance. The possible applications of the hand lamp can be extended thanks to our optional accessories from the LED Shine Spot series.

/	Battery capacity:	2600 mAh
)	Mounting Type:	Magnetic
þ		Bayonet
2	Connection type inlet:	Micro-USB
J	Info:	with charger
1		with hook
/		with USB cable

LEDs	Lumen Im	Burn Time h	Charging time h		DU	Article no.
1	225 to 450	3,5 to 7	3,5	NEW	1	99910163





LED Shine Spot

Charger, hand lamp



The charger lets you charge three LED Shine Spot hand lamps at once and can also be used as a storage box.

Output Voltage: Output current: Plug Type:	5 V 3 A Euro flat plug	Connector: only in connection with:	with USB socket 99910163
--	------------------------------	--	-----------------------------

	DU	Article no.
JE ^{R8}	1	99910163003



LED Shine Spot

Holder, hand lamp



The telescopic bonnet mounting is equipped with two holders for the LED Shine Spot hand lamp (hand lamps not included in scope of supply). The holders can be moved horizontally along the guide rail of the telescopic bar and fixed in place. The bracket also rotates 360° around its own axis. Thanks to a recess, the hand lamp can be easily secured to the holder and simply removed from the bracket whenever necessary. 2

Mounting Type:	Bolted Bayonet	Number of adjustin elements:	g		2
Control Type:	Shift Actuation	only in connection	with		99910163
Fitting Position	Extension length mm	Rotation angle °		DU	Article no.
Bonnet	1200 to 1600	360	SEN.	1	99910163001

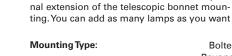




LED Shine Spot

Holder, hand lamp





The individual holder functions as an optio-

to the bracket depending on the lighting you need.

Mounting Type:	Bolted Bayonet	only in connection with:	99910163 99910163001
Number of adjusting elements:	1		
-			

Rotation angle °		DU	Article no.
360	NEW	1	99910163002





Shine 3,5W

Hand lamp



Voltage: Rated Power: IP-Code: Plug Type: Cable ID:	3,	5 W P 20 blug	Mains Cabl Mounting T Info:	•
Length	Temperature range	LEDs	Lumen	Connect

5 m Glued with handle with hook

Length mm	Temperature range ℃	LEDs	Lumen Im	Connector	DU	Article no.
420	0 to +40	16	400	. Y	1	99910245

THUMBS UP FOR HERTH+BUSS!

0

Become a part of our community!

That's right, you can now find us on Facebook. On our company page, we will regularly provide you with useful product information, company news, trade fair reports, tips from our Werkstatt-Buddies and much more. Give Herth+Buss a like so that you never miss a post from us! We look forward to you stopping by!

Your #herthandbussteam www.facebook.com/HerthundBuss



VI HERTH BUSS



Article no. Index

Article no. Index



Article number	Page	Article number
50240001	22	J9131001
50240002	22	J9131002
50240003	22	J9131003
50240004	22-23	J9131200
50240005	23	J9131201
95920000	11	J9300000
9592000001	11	J930000001
95920001	18	J930000002
95920002	18	J9300001
95920003	18	J9300002
95920003001	18	J9300002001
95921000	12	J9300002002
95921001	12	J9300002003
95921001001	12	J9300002004
95922000	13	J9300003
95922001	17	J9300004
95922002	13	J9300005
95922003	14	J9300006
95922004	14	J9321000
95922006	22	J9330000
95923006	21	J9350000
95923007	25	J9420000
95923010	19	J9470000
95923010001	19	
95923012	16	
95924000	23	
95924001	23	
95924002	24	
95924003	24	
95924004	36	
95924682	24	
95926000	36	
95926267	15	
95945401	35	
95945430	35	
99910161	41	
99910163	42	
99910163001	43	
99910163002	44	
99910163003	43	
99910164	40	
99910164001	40	
99910212	41	
99910245	44	
J9103000	25	
J9112000	26	
J9122001	27	
J9122004	28	
J9131000	20	





Index

Index 52 - 53

More information at: herthundbuss.com/onlinekatalog or download our app: Herth+Buss EPC

Description	Page	Description	Page
		К	
Adapter, container (brake fluid	29-31	Knife-edged Ruler, surface level test	28
filling)			
B		L	
Burner	12	LED Shine 360	41
		LED Shine Exchange	40
		LED Shine Flex Pro	41
C		LED Shine Spot	42-44
CamLock	26		
Charger, hand lamp	43		
Circlip Tool	34	M Magnatia Lift	17
		Magnetic Lift Mounting Tools, V-ribbed belt	17
		Mounting Wedge	36
D		Mounting/Dismantling Tool, plastic	35
Disassembly Tool, body holding clip	15	socket bulb	
		•	
F	10 10	0 Diffiher Conner	20
Fill-/Extraction Pump, universal	18-19	Oilfilter Spanner	20
Filler/Bleeder Unit, brake fluid	29,32		
Filling Adapter Set, transmission Filling Device, transmission oil	19 25	Ρ	
Funnel	23	Pliers, hose clamp	13
1 411161	21	Pliers, spacer	13
		Press-fit/Extraction Tools	34
G			
Gas Soldering Torch	12		
		٥	
		QuickFlow	19
Н			
Hand lamp	40-42,44		
HeatGun	11	R	
Holder, hand lamp	43-44	Release Pliers, hose line	14
Hose	18	Repair Kit, oil drain plug thread	23-24
Hose Clamp Pliers Set	16	Retaining Tool Set, camshaft	26
Hot Air Dryer	11	sprocket Reversible Ratchet Set	33
Incort Guido, alug	05	S	
Insert Guide, plug	35	Sealing Plug, oil sump	22-23
Installation Tool, charge-air hose re- taining clip	36	Shine 3,5W	44
Installation Tools, brake spring	15	Socket Set, oil drain plug	22
		Socket, exhaust gas temperature sensor	24
		Stopper Set, hose/pipeline	17

Description

P	a	a	е

Т	
Test Set, cooling system pressure	27
Tornado	21
Tornado Flex	21
Turn / Reset Tool, brake caliper piston	32
V	
Vernier Calliper, brake disc thick-	33

ness

1.1	1	7	ς.	2	1	
I N	L	υ.	L	ų	-	ь.



ELPARTS



E-catalogues! Quick, easy, online



herthundbuss.com/en/catalogues

Main catalogues




Katalog04EN



Katalog06EN



Katalog08EN



Katalog13EN

VI HERTH BUSS

ELPARTS | JAKOPARTS

Herth+Buss Fahrzeugteile GmbH & Co. KG Dieselstraße 2-4 DE-63150 Heusenstamm

Herth+Buss France SAS ZA Portes du Vercors, 270 Rue Col de La Chau FR-26300 Châteauneuf-sur-Isère

Herth+Buss Belgium SRL Rue de Fisine 9 BE-5590 Achêne Herth+Buss UK Ltd. Unit 1 Andyfreight Business Pk Folkes Road, Lye GB-DY9 8RB Stourbridge

Herth+Buss Iberica S.L. C/ Altzutzate, 44 (Polígono de Areta) 31620 Huarte Navarra España



VI HERTH BUSS